FAIL-SAFE®



VRGC 2VRGC

1' x 4', 2' x 2', 2' x 4'

1, 2, 3, OR 4 LAMP

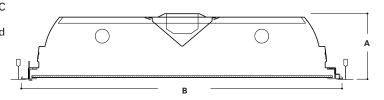
VANDAL RESISTANT LUMINAIRE

- Nominal 41/2" deep paracontoured housing, die formed code gauge, prime cold rolled steel
- Finish is lighting grade baked white enamel
- Die formed, heavy gauge, flat steel door with reinforced mitered corners and baked white enamel finish. Positive light seals.
 Frame and lens are secured to housing with 4 or 6 stainless steel TORX® screws
- Positive cam action spring loaded steel latches with baked white enamel finish
- Ballasts are CBM/ETL Class "P" and positively secured by mounting bolts.
 Pressure lock lampholders

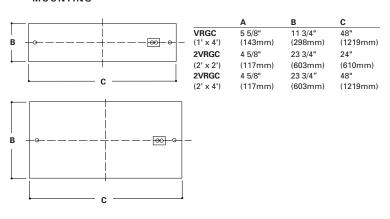
DESCRIPTION

The Fail-Safe VRGC and 2VRGC Series fluorescent luminaires feature recessed aesthetics and the latest in energy-efficient technology. Their Energy Saving Ballast complies with Federal Energy Standards. Features include a diembossed housing, four convenient end suspension points, and high comfort photometrics. U.L. listed and C.S.A. certified.

DIMENSIONS




MOUNTING



ORDERING INFORMATION

SAMPLE NUMBER: 2VRGC-232A-120V-EB81-U



Number of Lamps 1, 2, 3, or 4 lamps (Not included)

> U3=40W (24") U6=40W (24") U6T8=31W (24") 20=20W (24") 17=17W (24") U1-5/8=31W T8 (24") BX40=40W

BX40=40W Biax (24") 40=40W (48") 32=32W T8 (48")

Lens Type ACTF140= .140 Thick ACTF187= .187 Thick PA375= .250 polycarbonate with .125 prismatic overlay (standard with 6S option)
 Voltage
 Voltage 1

 LTS=Low
 120=120V

 Trigger Start (20 Watt)
 347=347V

 HTS=High Trigger Start (20 Watt)
 UNV= Universal Voltage 120-277V

Ballast Type
Standard Magnetic Ballast
Leave Blank (Biax Only)
LE3= Energy Saving Ballast

LEOC8= Energy Saving Ballast (T-8 Lamp Only) EB = Generic Electronic Ballast No. of Ballasts

— 1 or 2²

Lamp Size
2=T12
8=T8

(For Specific Electronic Ballast Specify Brand and Catalog Number)

Options (order as suffix) PAF=Painted After Fabrication GL=Internal Single Element Fusing GM=Dual Element Fusing LCWE=F40/Cool White Energy Saving Lamps, Installed **L8730**=F32T8 3000 Kelvin Lamps, Installed **L8735**=F32T8 3500 Kelvin Lamps, Installed **L8741**=F32T8 4100 Kelvin Lamps, Installed EL4=Emergency Lighting self-contained ¹ RIF1=Radio Interference Suppressor FR=Suitable for Fire Rated Applications EQ=T-BAR Safety Earthquake Clips³ RLS=Rotor-Lock Socket (T8 Lamps Only) 6S=Six TORX-head Screws(3 per side) SC=Safety Chain

NOTE: For additional options, consult your Cooper Lighting Representative. Specifications and Dimensions subject to change without notice.

¹ Consult Pre Sales Technical Support. ² Two ballast in 2 or 4 lamp require LAO (less access opening). ³EQ Grid Clip is recommended for all 9/16" ceiling systems.